Coaxial Low Pass Filter

50Ω

*DC to 3000 MHz

Maximum Ratings

Operating Temperature	Temperature -55°C to 100°C	
Storage Temperature	perature -55°C to 100°C	
RF Power Input*	nput* 10W max. at 25°C	
DC Current Input to Output	0.5A max. at 25°C	

* Passband rating, derate linearly to 3.5W at 100°C ambient. Permanent damage may occur if any of these limits are exceeded.

Features

- rugged uni-body construction, small size
- 7 sections
- excellent power handling, 10W
- temperature stable
- · low cost
- protected by U.S. Patent 6,943,646

Applications

- harmonic rejection
- transmitters/receivers
- lab use



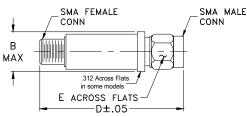


CASE STYLE: FF704

Connectors Model VLF-3000+ SMA

+RoHS Compliant The +Suffix identifies RoHS Compliance. See our web site for RoHS Compliance methodologies and qualifications

Outline Drawing



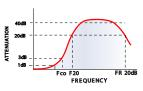
Outline Dimensions (inch)

В	D	E	wt
.410	1.43	.312	grams
10.41	36.32	7.92	10.0

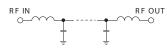
Electrical Specifications at 25°C PASSBAND STOP BAND (MHz) fco, MHz VSWR NO. OF SECTIONS (MHz) Nom. (loss, dB) (:1) (loss < 1.2 dB) (loss 3 dB) f 20 30 fr 20 Stopband Passband Max Тур. Min Тур Тур Тур. Тур *DC-3000 3600 4550 4780-7500 10000 20 1.2 7

Not for use with DC voltage at input and output ports

typical frequency response

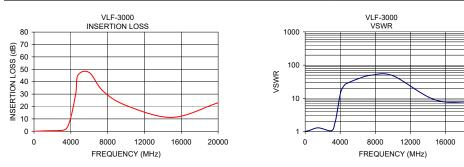


electrical schematic



Typical Performance Data at 25°C

Frequency (MHz)	Insertion Loss (dB)	VSWR (:1)
50	0.06	1.02
500	0.08	1.02
1500	0.41	1.31
3000	0.72	1.07
3400	1.51	1.86
3600	3.08	3.27
3800	6.38	6.83
4100	14.30	16.72
4550	31.05	26.33
4780	45.38	28.49
6000	47.38	38.61
7500	32.41	49.64
10000	20.88	48.26
15000	11.22	8.77
20000	23.02	8.27



Notes

A Performance and quality attributes and conditions not expressly stated in this specification document are intended to be excluded and do not form a part of this specification document. B. Electrical specifications and performance data contained in this specification document are based on Mini-Circuit's applicable established test performance criteria and measurement instructions. C. The parts covered by this specification document are subject to Mini-Circuits standard limited warranty and terms and conditions (collectively, "Standard Terms"); Purchasers of this part are entitled to the rights and benefits contained therein. For a full statement of the Standard Terms and the exclusive rights and remedies thereunder, please visit Mini-Circuit's website at www.minicircuits.com/WCLStore/terms.jsp

REV. E M151777 VLF-3000+ EDR-6783/6 AD/TD/CP/AM 200522 Page 1 of 1

20000

Mini-Circuits