Surface Mount **RF Transformer**

50Ω

0.08 to 200 MHz

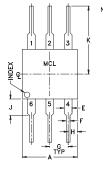
Maximum Ratings

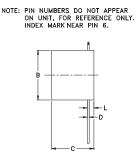
Operating Temperature	-20°C to 85°C
Storage Temperature	-55°C to 100°C
RF Power	0.25W
DC Current	30mA
Permanent damage may ecour if any	of those limits are exceeded

Pin Connections

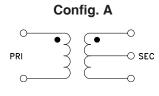
PRIMARY DOT	4
PRIMARY	6
SECONDARY DOT	3
SECONDARY	1
SECONDARY CT	2
NOT USED	5

Outline Drawing





Outline Dimensions (mm)					
F	E	D	C	B	A
.020	.042	.010	.23	.27	.30
0.51	1.07	0.25	5.84	6.86	7.62
wt	L	K	J	H	G
grams	.036	.31	.09	.05	.100
0.50	0.91	7.87	2.29	1.27	2.54



Features

- wideband, 0.08 to 200 MHz
- excellent return loss
- also available with surface mount gull wing (KK81) plug-in (X65) leads

Applications

• VHF • receivers/transmitters





CASE STYLE: W38

+RoHS Compliant The +Suffix identifies RoHS Compliance. See our web site for RoHS Compliance methodologies and qualifications

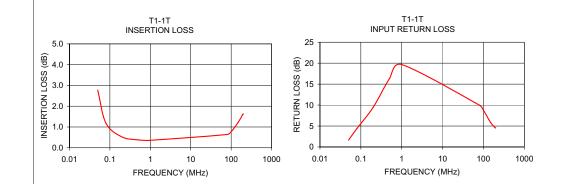
Transformer Electrical Specifications

	FREQUENCY (MHz)		INSERTION LOSS*	
		3 dB MHz	2 dB MHz	1 dB MHz
1	0.08-200	.08-200	0.15-150	0.2-80

*Insertion Loss is referenced to mid-band loss, 0.3 dB typ.

Typical Performance Data

	FREQUENCY (MHz)	INSERTION LOSS (dB)	INPUT R. LOSS (dB)	
	0.05	2.78	1.64	
	0.08	1.18	4.39	
	0.20	0.52	9.45	
	0.50	0.38	16.31	
	1.00	0.36	19.67	
	80.00	0.64	9.96	
	99.33	0.76	8.80	
	150.00	1.23	5.83	
	192.51	1.60	4.60	
	200.00	1.63	4.55	



Notes A Performance and quality attributes and conditions not expressly stated in this specification document are intended to be excluded and do not form a part of this specification document. B. Electrical specifications and performance data contained in this specification document are based on Mini-Circuit's applicable established test performance criteria and measurement instructions. C. The parts covered by this specification document are subject to Mini-Circuit's standard limited warranty and terms and conditions (collective), "Standard Terms"), Purchasers of this part are entitled to the rights and benefits contained therein. For a full statement of the Standard Terms and the exclusive rights and remedies thereunder, please visit Mini-Circuit's website at www.minicircuits.com/MCLStore/terms.jsp

REV. B M151107 T1-1T IG/TD/CP/AM 151007