Surface Mount

RF Transformer

0.08 to 200 MHz

T1-1T-KK81+ T1-1T-KK81



CASE STYLE: KK81

Maximum Ratings

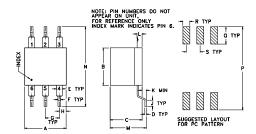
Operating Temperature	-20°C to 85°C
Storage Temperature	-55°C to 100°C
RF Power	0.25W
DC Current	30mA
Pormonant damage may occur if any	of those limits are evenedo

Pin Connections

4
6
3
1
2
5

PRIMARY DOT	4
PRIMARY	6
SECONDARY DOT	3
SECONDARY	1
SECONDARY CT	2
NOT USED	5

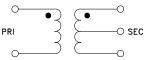
Outline Drawing



Outline Dimensions (inch)

J	Н	G	F	E	D	С	В	Α
.05	.05	.100	.020	.042	.010	.23	.27	.30
1.27	1.27	2.54	0.51	1.07	0.25	5.84	6.86	7.62
wt	S	R	Q	Р	N	M	L	K
grams	.100	.050	.125	.600	.575	.26	.036	.020
0.50	0.54	1 97	3 18	15.24	14.61	6.60	0.01	0.51
0.50	2.04	1.21	0.10	10.27	14.01	0.00	0.51	0.01

Config. A



Features

- wideband, 0.08 to 200 MHz
- excellent return loss
- also available with plug-in (X65)
- flat-pack (W38) leads

Applications

- VHF
- receivers/transmitters

+RoHS Compliant

The +Suffix identifies RoHS Compliance. See our web site for RoHS Compliance methodologies and qualifications

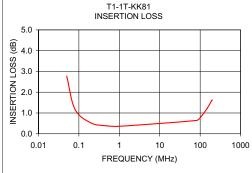
Transformer Electrical Specifications

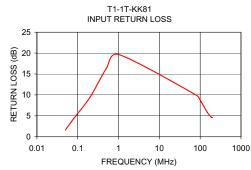
Ω RATIO	FREQUENCY (MHz)	INSERTION LOSS*		
		3 dB MHz	2 dB MHz	1 dB MHz
1	0.08-200	.08-200	0.15-150	0.2-80

^{*}Insertion Loss is referenced to mid-band loss, 0.3 dB typ.

Typical Performance Data

FREQUENCY (MHz)	INSERTION LOSS (dB)	INPUT R. LOSS (dB)	
0.05	2.78	1.64	
0.08	1.18	4.39	
0.20	0.52	9.45	
0.50	0.38	16.31	
1.00	0.36	19.67	
80.00	0.64	9.96	
99.33	0.76	8.80	
150.00	1.23	5.83	
192.51	1.60	4.60	
200.00	1.63	4.55	





- A. Performance and quality attributes and conditions not expressly stated in this specification document are intended to be excluded and do not form a part of this specification document.

 B. Electrical specifications and performance data contained in this specification document are based on Mini-Circuit's applicable established test performance criteria and measurement instructions.

 C. The parts covered by this specification document are subject to Mini-Circuit satandard limited warranty and terms and conditions (collectively, "Standard Terms"); Purchasers of this part are entitled to the rights and benefits contained therein. For a full statement of the Standard Terms and the exclusive rights and remedies thereunder, please visit Mini-Circuits' website at www.minicircuits.com/MCLStore/terms.jsp